Asia Pacific UCITS Fund Commentary 4022



For Professional Investors Only

Portfolio Returns on 31/12/22 – Net of Fees Calendar Year Total Returns (%)

Past performance does not predict future returns.

		•		
	Class I USD	MSCI AC Asia Pacific (USD)	Class I GBP	MSCI AC Asia Pacific (GBP)
2014	-1.30	-1.39	na	na
2015	-2.74	-1.96	na	na
2016	12.29	4.89	na	na
2017	37.94	31.67	7.75	8.18
2018	-21.45	-13.52	-16.94	-8.14
2019	18.58	19.36	14.04	14.75
2020	10.97	19.71	7.50	16.01
2021	-14.70	-1.46	-13.77	-0.55
2022	-8.24	-17.22	2.70	-6.80
	·	·	·	<u></u>

Additional Performance Data (%)

Past performance does not predict future returns. The following performance is additional to, and should be read only in conjunction with, the performance data presented above.

	4Q22	1 Year	3 Year	5 Year	Since Inception 2/12/2014
APAC UCITS (Class I USD)	17.83	-8.24	-4.59	-4.15	2.31
MSCI AC Asia Pacific Index	12.46	-17.22	-0.79	0.16	3.74
Relative Returns	+5.37	+8.98	-3.80	-4.31	-1.43

Selected Indices*	4Q22	1 Year	3 Year	5 Year
Hang Seng Index (HKD)	15.03	-12.70	-8.53	-5.06
TOPIX Index (JPY)	3.21	-2.49	5.70	3.23
TOPIX Index (USD)	14.01	-14.28	-0.62	0.14
MSCI Emerging Market (USD)	9.70	-20.09	-2.69	-1.40

^{*}Source: Bloomberg; Periods longer than one year are annualized

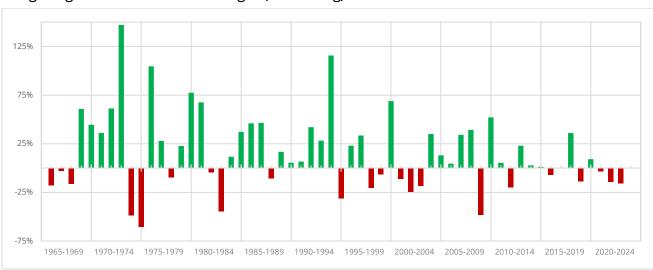
Commentary

The Fund returned 17.8% in the fourth quarter, outperforming the MSCI AC Asia Pacific Index (MXAP) by over 5%, and ended the year down 8.2%, significantly outperforming the index by almost 9% in a particularly challenging year for most asset classes, including bonds. In 2022, the Bloomberg US Aggregate Index of investment grade credit (LBUSTRUU Index) lost 13%, the worst annual performance since its inception in 1976. This is also the first time we have seen negative returns in US investment-grade debt for two consecutive years. In past market selloffs, investors could seek shelter in the bond market — not this time — almost every asset class was down except for the energy sector and related commodities.

Longleaf Asia Pacific UCITs Monthly Price Changes (Bloomberg)



Hang Seng Index Annual Price Changes (Bloomberg)



Hong Kong's Hang Seng Index (HSI) recorded a rare third consecutive down year in 2022. The last time this occurred was in 2000 and 1965. The HSI has never seen four consecutive years of negative returns. With China re-opening from Covid lockdowns and the policy environment turning supportive for the battered property and tech sectors, we feel optimistic that the worst is behind us, supported by low valuation multiples and solid future earnings growth. Chinese household balance sheets are much stronger relative to pre-Covid levels. We expect sentiment and consumption to recover as the economy re-opens without the uncertainty of recurring lockdowns. Furthermore, the threat of delisting Chinese ADRs was taken off the table in December when the Public Company Accounting Oversight Board (PCAOB) declared they could secure "complete access to inspect, investigate Chinese firms for the first time in history."

US-Sino relations seem to have stabilized after the Biden-Xi meeting in Indonesia in November, where both sides expressed a willingness to engage over issues constructively. The appointment of Qin Gang, the Chinese ambassador to the US, as Foreign Minister is another positive sign that China is serious about maintaining a constructive relationship with the US. Qin will be hosting US Secretary of State Antony Blinken on his visit to China in the coming weeks.

Reflecting massively depressed valuations, healthy balance sheets, and owner-oriented management, HK-listed companies repurchased shares in record volumes in 2022.

HK Buyback trend (HK\$ mm) 140,000 120,000 100,000 80,000 60,000 40,000 20,000 2010 2011 2012 2013 2014 2015 2016 2017 2018 2019 2020 2021 2022

Hong Kong Buyback Activity Hit Record Highs in 2022

Source: webb-site.com

The Fund's strong fourth-quarter performance doesn't reflect the tremendous volatility experienced during the quarter. Sentiment swung from extreme pessimism in late October to elation in November as the Chinese government made an unexpected U-turn on its dynamic zero-Covid policy. The Chinese government continued to reverse its liquidity crackdown on the property sector and relaxed stifling regulations on the tech sector. Pessimism grew when Xi cemented a third term in office, continuing the draconian zero-Covid strategy, which contributed to two months of weak returns in September and October. However, November saw the Fund's strongest monthly returns (about 23%) since inception, as our "coiled springs" were finally allowed to reflate. While we underestimated the duration of China's zero-Covid policy, China's exit from dynamic zero-Covid was faster than anyone expected. During the quarter, we increased our exposure to the battered Hong Kong (HK) markets, not knowing that the hardline Covid approach would soon relax, but believing that we were closer to the light at the end of the tunnel, and valuations reflected peak pessimism. We aim to buy high-quality businesses run by intelligent capital allocators at discounted prices. As mentioned in our last quarterly letter, we believe that risk is lowest when the market perceives it to be the highest. This proved especially true for HK-listed equities, which have been quite volatile over the last three years, but began an initial rebound in the fourth quarter.

The Fund's overweight position in HK/China contributed to our relative outperformance for the quarter and the year and comprised the majority of our absolute performance for the fourth quarter. Our relative outperformance is more than just due to country weightings — it was driven primarily by superior security selection. The top four contributors for the year (MGM China, H World Group, Tongcheng Travel, China MeiDong), which account for over 80% of our outperformance vs. the index, are not constituents of the HSI and represent less than 1% of the MXAP index. Similarly, the top three contributors (MGM China, Man Wah, H World Group), which accounted for more than 100% of relative outperformance in the fourth quarter, are also not constituents of the HSI and under 1% of the MXAP index. Not only are the top contributors substantially off benchmark, but they are also small-mid cap, highly levered to a relaxation of the zero-Covid policy, the Chinese consumer, and are run mainly by owner-operators. This illustrates why our approach to Asia is important for our ultimate success — being benchmark and market cap agnostic, and investing with a long time horizon beyond the typical quarterly earnings-driven investor — allows us to opportunistically allocate to the best opportunity rather than trying to fit within a box.

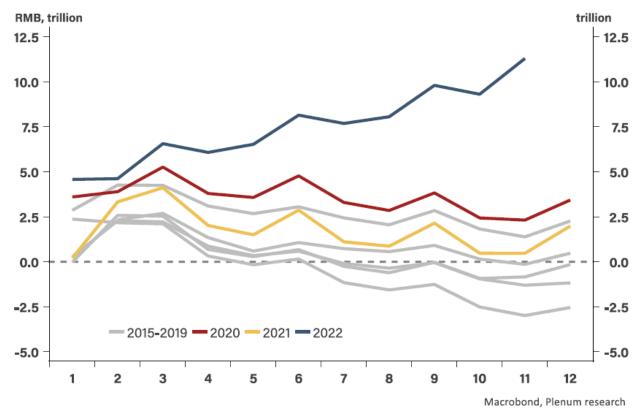
While US dollar strength compounded local-denominated losses in 2022, the fourth quarter brought some relief. The US dollar peaked against Asian currencies, especially the Japanese yen, which appreciated about 10% during the fourth quarter against the US dollar. We believe the US dollar is extremely expensive and could provide a multi-year tailwind to Asian currencies if conditions reverse. The US yield curve inverted even more, a shape highly correlated with

recessions and economic distress. The 30-year bond is trading at a 43bp lower yield than the two-year treasury bond, which last occurred during the dot.com crash in 2000.

While markets remain volatile, we are optimistic about our portfolio and the region, which is trading at depressed levels. Our strategy is levered to the recovery and growth of the Chinese consumer. Government policy has shifted decisively into a pro-growth mode. In December, the annual Central Economic Work Conference (CEWC) targeted "promoting overall economic improvement," emphasizing boosting consumer confidence and supporting the private sector. At year-end, according to the South China Morning Post, Zhao Chenxin, Deputy Chairman of the National Development and Reform Commission (NDRC), said authorities would align fiscal, monetary, industrial, technology, and social policies to promote growth. Zhao said, "We must make the recovery and expansion of consumption a priority, and use government investment and incentives to drive up social investment." The government has declared support for highly regulated sectors – such as the property sector and online platforms – as part of a broader push to increase consumer spending.

Net household deposits rose by a record in 2022

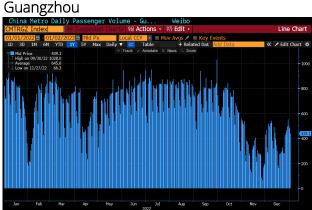
Net household deposits = household deposits - household loans, cumulative YTD change



Chinese households saved much more in 2022 than in previous years, as consumption was depressed by Covid lockdowns and disruption. Chinese re-opening spending should benefit our HK/Chinese stocks, as record levels of net Chinese household deposits are available to be spent and the economy has started to recover. According to Plenum Research, in the first 11 months of 2022, Chinese household deposits rose by RMB 15 trillion (trn), an all-time high, while their loans only rose by RMB 3.7trn, about half of the previous years. Net deposits rose by RMB 11trn, five times the increase in 2020, which was the previous record. Notably, around 55% of our investments are directly exposed to Chinese domestic consumption.

China Metro Daily Passenger Volumes





The economy is already recovering. As can be observed from daily passenger rider volumes in key cities (Beijing and Guangzhou in the charts above), peak Covid disruption happened in November/December. These passenger rider volumes suggest that China has passed peak infection and Covid cases are declining. Our portfolio company, online travel agent Tongcheng Travel noted a pickup in travel intention and long-haul travel after many cities saw the peak of the recent Covid wave. The three-day holiday around New Year's Eve (Dec 31-Jan 2) realized 10% YoY growth in air ticketing volume vs. a greater than 40% volume decline during the October Golden Week period. Luxury auto dealer China MeiDong Auto's northern stores have recently seen a "fairly substantial rebound" of foot traffic in their auto dealerships, reflecting a recovery from peak Covid. According to MeiDong CEO Tao Ye, their Chongqing store, which was the first in their network "to be hit first by the Covid wave, looks like the recovery is there; it's fairly substantial." There are almost no domestic restrictions and China dropped quarantine requirements for international inbound passengers on January 8.

While monetary policy tightens in the rest of the world, it should continue to ease in China until there is consensus that the economy is recovering. So far, China has appeared immune from the energy shortages and inflation afflicting most of the world, increasingly buying energy at discounted prices in RMB. The Chinese central bank faces no constraints from a domestic

perspective of further loosening measures. Last month, People's Bank of China Vice-Governor Liu Guoqiang stated that *"the intensity of monetary policy cannot be less than in 2022."* The CEWC's statement on fiscal stimulus was also more aggressive than a year ago. China's Finance Minister Liu Kun recently reiterated plans to expand fiscal spending to aid economic recovery. We expect our portfolio to benefit from these supportive macro factors.

New Investments

In Q4, we initiated an investment in **China MeiDong Auto (MeiDong)**, a leading auto dealership group in China founded by the Ye Brothers. The company has compounded revenue by 26% CAGR since 2012, gross profit by 33%, EBITDA by 37% and net income by 42% under the best-in-class management team. When MeiDong went public in 2013, it operated on 58 days of inventory, which was already better than most dealerships. With a laser focus on efficiency rather than size, MeiDong achieved inventory days of 6 days in 2021. Fast inventory turnover is one of the most important KPIs in the auto dealership business as it allows efficient use of working capital and greater cash flow generation. Fast inventory turnover also increases the flexibility to react quickly to changing market pricing trends, allowing the company to realize higher average prices, minimize obsolete stock, and sell the most up-to-date and in-demand models.

MeiDong is very efficient; it rotates its inventories 30-50x a year to achieve far superior returns on capital compared to peers. Its cashflow ROIC is in the 40% range, and ROE is in the 30% range. We believe the company will continue to grow rapidly given its smaller size, driven by new store openings, acquisitions, and aftersales service growth. The company is in a net cash position and is ready to get more aggressive in acquiring distressed dealerships – the M&A environment has turned more favorable for leading dealerships like MeiDong, as many other dealerships are still struggling from lockdowns and rising funding costs.

There are concerns about the weak macro and weak property market in China, but we expect MeiDong to be more stable because of its high exposure to luxury vehicles, namely Porsche, Lexus, and BMW, with a more affluent customer base and favorable cost structure. MeiDong enjoys an absorption ratio of over 100% (aftersales business gross profit being well ahead of its SG&A costs), insulating the business from the typical ups and downs of new car sales. MeiDong should continue to compound value under the management's obsessive focus on inventory turnover and asset efficiency (return on capital rather than size).

We initiated the position in MeiDong in October when the market was pessimistic about its growth outlook due to weak macro. Since our initial purchase through year-end, the stock appreciated 46% thanks to the company's solid performance. The management team

communicated with the market that Porsche sales volumes grew around 25% YoY and BMW volumes grew high single-digit YoY in 3Q. The solid growth continued in the fourth quarter, with Porsche orders growing by over 20% YoY in October. In addition, MeiDong has successfully integrated the Starchase Porsche business acquired in April, drastically improving inventory turnover and sales productivity. By the fourth quarter, two of the top three highest revenue stores in the MeiDong network were former Starchase stores that MeiDong general managers had taken over.

Portfolio Review

Portfolio Review						
	4Q22		2022			
	Contribution to Portfolio Return (%)	Total Return (%)		Contribution to Portfolio Return (%)	Total Return (%)	
Top Five			Top Five			
MGM China	+3.95	+99	MGM China	+3.47	+80	
Man Wah	+2.07	+59	H World Group	+2.66	+74	
H World Group	+1.71	+24	Tongcheng Travel	+1.41	+30	
Oisix	+1.62	+49	China MeiDong Auto	+0.85	+55	
Hitachi	+1.33	+21	Hitachi	+0.30	-5	
Bottom Five			Bottom Five			
Baidu	-0.72	-2	Redbubble	-2.87	-84	
WH Group	-0.59	-8	Baidu	-2.42	-23	
Redbubble	-0.02	-8	L'Occitane	-1.67	-21	
Gree Electric	-0.02	+2	Alibaba	-1.39	-28	
CK Asset	+0.05	+2	Oisix	-1.18	-15	

MGM China, one of six Macau casino and resort operators, was a top contributor for the quarter and the year. China's dramatic U-turn in its "dynamic zero Covid policy" and the successful renewal of casino licenses for another ten years at better-than-expected terms drove the significant re-rating of MGM China and Macau's listed casino operators. The commitment by the six Macau operators to collectively spend \$15 billion (mostly opex vs. capex) during the concession term, 90% of which is for non-gaming, is manageable. MGM China benefited most by being ranked best among the seven bidders for a casino license and was awarded the most incremental gaming tables on an absolute and relative basis. MGM China has gained market share since they opened MGM Cotai in 2018 and added luxury accommodations. MGM China's preferred status is reflected in its superior relative share price performance last year.

MGM China is likely to post another quarter of negative EBITDA in 4Q, but that is already behind us, and the focus is on the pace of re-opening and recovery of mass GGR. Most travel-related restrictions have already been lifted in Macau. Visitors must only show negative PCR test results to enter Macau without a quarantine requirement. In addition, quarantine requirements for visitors from China, HK, and Taiwan were dropped on January 8, which could meaningfully increase visitation to Macau. Arrivals from HK accounted for almost 20% of total visitations pre-Covid. MGM China sees greater than 90% occupancy based on current bookings for the upcoming Chinese New Year period. Pent-up demand for travel and leisure should benefit Macau. We like MGM China's strong execution capability and position in premium product offerings and still see good headroom in the valuation.

Our China travel-related investments in hotel operator H World Group (formerly Huazhu) and online travel agency Tongcheng Travel were contributors for the year and the quarter, as they benefited from the relaxation of Covid restrictions in the fourth quarter. Both companies are market leaders in highly fragmented markets and have meaningfully strengthened their competitive positioning amidst Covid disruptions, which disproportionately hurt independent operators. Around 35% of all independent hotels in China closed down (on a net basis) in 2020-21, enabling branded hotel chains like Huazhu to gain significant market share. Both companies should benefit from "revenge travel" demand during the Chinese New Year holidays in late January. After three years of stringent Covid controls, there is significant pent-up demand by Chinese to travel, spend, and shop. The top three contributors for the year, MGM China, H World Group, and Tongcheng Travel, will benefit from this unleashing of savings.

Oisix ra daichi, the leading online fresh food retailer in Japan, was a contributor for the quarter, but a detractor for the year. Despite the unfavorable headwinds from Covid re-opening, Oisix's three brands sequentially achieved 7k net subscriber growth. ARPU was down around 5% on a YoY basis, but up 4-12% compared to pre-Covid. Oisix has been suffering from operational start-up issues at their newly built Ebina distribution center, which pressured operating margins by 2%. Its distribution center issues are resolved, and Oisix is progressing toward achieving an additional 1% operating margin by optimizing the pick and pack process and increasing shipment volume. We expect Oisix to accelerate growth and gain market share. Oisix has not been aggressive in promotional activities, but is now operationally ready to acquire more customers aggressively. Oisix also sees medium-term profitability improvement opportunities with its food recycling center initiative with better use of unused/unusable items and economies of scale. We view Oisix's acquisition of a 28% stake in food service operator Shidax favorably as we see both revenue and cost synergy opportunities. Oisix could expand from B2C to B2B areas such as supplying meal kits to nurseries and hospitals through Shidax, while enjoying scale benefits through joint procurement activities.

Hitachi, a Japanese conglomerate, was a top contributor for the quarter. Hitachi reported better-than-expected revenue and earnings thanks to solid organic business growth and favorable exchange rates in the September quarter. Hitachi achieved strong results as all segments excluding IT service, achieved profit growth. It was also noteworthy that Hitachi Energy continued to receive large-scale power grid orders from Germany, Canada, and the US, and the order backlog grew to 2.5 trillion yen. Management raised its full-year guidance for sales by 6% and EBITA by 2.7%. The company is transforming its business model to more of a recurring service-based business that is less cyclical, leveraging its Lumada digital solution platform. At the end of August, Hitachi completed the partial divestment of Hitachi Construction Machinery. We applaud management's transformation of the business and their focus on ROIC. Hitachi is one of the few Asian companies that has introduced FCF per share growth targets as a financial KPI.

Baidu, China's leading search and Al company, was a detractor for the guarter and year. Baidu core online marketing has shown some signs of improvement from the depth of the second quarter, posting -3.6% growth on a YoY basis, yet Covid resurgence disrupted the recovery again. Verticals such as travel, franchising, and local services continued to be negatively affected. Cloud revenue growth has also moderated to 24% in 3Q due to mobility restrictions delaying project bidding and deliveries. However, we are encouraged to see the company's continued cost optimization in search spending and focus on high-quality cloud business. Baidu's core businesses are sensitive to Covid restrictions, and we expect to see solid growth in 2023 on the back of easier comps, improving macro, and re-opening. Baidu's mobile ecosystem business still generates over 40% operating profit margin. Baidu targets the cloud business to achieve breakeven in the next 2-3 years through economies of scale, product standardization, and by exiting low-margin business. In autonomous driving, Baidu continues to solidify its dominance and is managing investments prudently before the large-scale launch of its RT6 robotaxi model with superior unit economics. Under the 2020 share repurchase program, Baidu has returned about \$2.9bn, and it still has about \$1.6bn left in this program. Given the attractive valuation, we expect them to continue repurchasing shares.

L'Occitane International, the natural and organic-based beauty products company, was a detractor for the year, but a contributor for the quarter. Its substantial Chinese business was affected by multiple harsh Covid lockdowns that disrupted operations and suppressed consumer demand in 2022. Furthermore, the operating margin for Elemis, one of the key brands, was depressed in recent quarters as management invested in growing the brand in new geographies. Given that HK/China and travel retail is its largest market, L'Occitane should benefit from the relaxation of Covid restrictions in China and HK. L'Occitane, with its primary listing in HK, will also be a beneficiary of new rules allowing Chinese investors to trade in international companies listed in HK via Stock Connect as soon as the first quarter of 2023. L'Occitane is a

well-known brand in China and Chinese investors account for roughly 1/5th of daily trading turnover in HK, up significantly from about 5% in 2019.

Alibaba, China's largest e-commerce operator and cloud services provider, was a detractor for the year, but a contributor for the quarter. Alibaba's business was deeply affected by the collapse in consumption and economic activity caused by disruptive Covid lockdowns. In the September quarter, Alibaba's online physical goods GMV declined by low-single-digit YoY, which translated into a high single-digit decline in customer management revenue. Yet, Alibaba's underlying operating profit grew 29% YoY as the company focused on profitable growth and reduced losses in new initiatives. China's zero Covid policy has been the biggest impediment to consumption. Now that this policy has been scrapped, we expect consumption to recover. The threat of ADR delisting has been removed, and Alibaba is converting its HK listing into a primary listing, increasing its ability to attract Chinese investors through the Southbound Stock Connect program. The government's antagonistic posture towards technology platforms has turned supportive, as evidenced by the recent approval of Ant Financial's capital increase. Alibaba should be a significant beneficiary of the re-opening of the Chinese economy, and we expect earnings to grow strongly in 2023. We were pleased to see Alibaba use almost 70% of free cash flow to repurchase heavily discounted shares over the last six quarters. The company has repurchased \$18 billion of discounted shares and has another \$22 billion buyback authorization until March 2025.

Redbubble, the leading print-on-demand marketplace operator, was a detractor for the quarter and year. Redbubble posted soft results, with its marketplace revenue down 5% and A\$15mm EBITDA loss amidst weak operating environments. Despite the company sticking to its revenue growth guidance, the market is concerned about macro uncertainty, increased costs with headcount and brand investments, and heightened customer acquisition costs. Amplified by its negative working capital model, the current price of 0.2x marketplace revenue indicates that the market is pricing in balance sheet risk. Execution is key, and management is focused on building the business to meet its long-term targets, which requires continued investments. These investments need time to bear fruit while the operating environment has worsened. We believe Redbubble is undervalued, but we decided to exit the investment and reallocate capital to more attractive opportunities.

See the following pages for important disclosures.

The Fund is actively managed. It uses the MSCI AC Asia Pacific Index (USD) (Ticker: MXAP) as a 'comparator benchmark' to compare the performance of the Fund against, but which is not used to constrain portfolio composition or as a target for the performance of the Fund.

Risk/Reward Profile: As this Fund has such a broad selection of investment choices, there are many factors that could affect performance. These could include changes in the performance of different industrial sectors and individual securities. The performance of the Class I GBP Shares may also be affected by the exchange rate with US Dollars, the currency in which the Fund is denominated, as the Investment Manager will not purchase financial instruments to mitigate any such potential changes. Because the Fund generally invests in 20 to 25 companies, each holding could have a greater impact on the Fund's performance than if a greater number of securities were held. Because the Fund invests in companies located in the Asia Pacific Region, negative events related to the Asia Pacific Region could have a greater adverse impact on performance than in a more geographically diversified Fund. Investment in China and other emerging markets may expose the Fund to more social, political, regulatory, and currency risks than securities in developed markets. A party with whom the Fund contracts with regard to the Fund's assets may fail to meet its obligations or become bankrupt which may expose the Fund to a financial loss. Derivatives may fluctuate in value rapidly and certain derivatives may introduce leverage which may result in losses that are greater than the original amount invested. Losses to the Fund may occur as a result of human error, system and/ or process failures, inadequate procedures or controls. The value of the shares may go down as well as up and investors may not get back the amount invested. For a more detailed explanation of these and other risks please refer to the Prospectus under the "Risk Factors and Special Considerations" section.

This is a marketing communication. Please refer to the link below for the Prospectus and other offering documentation before making any final investment decision. A Prospectus is available for the Fund and key investor information documents ("KIIDs") are available for each share class of the Fund. The Fund's Prospectus can be obtained from www.southeasternasset.comand is available in English. The KIIDs can be obtained from this website and are available in one of the official languages of each of the EU Member States into which each share class has been notified for marketing under the Directive 2009/65/EC (THE "UCITS Directive"). Full information on associated risks can be found in the Prospectus and KIIDs. In addition, a summary of investor rights is available on this website. The summary is available in English. The Fund is currently notified for marketing into a number of EU Member States under the UCITS Directive. KBA Consulting Management Limited ("KBA"), the management company, can terminate such notifications for any share class of the Fund at any time using the process contained in Article 93a of the UCITS Directive.

Any subscription may only be made on the terms of the Prospectus and subject to completion of a subscription agreement.

P/V ("price-to-value") is a calculation that compares the prices of the stocks in a portfolio to Southeastern's appraisal of their intrinsic values. The ratio represents a single data point about a Fund and should not be construed as something more. P/V does not guarantee future results, and we caution investors not to give this calculation undue weight.

"Margin of Safety" is a reference to the difference between a stock's market price and Southeastern's calculated appraisal value. It is not a guarantee of investment performance or returns.

Important information for Australian investors:

Southeastern Asset Management, Inc. ("Southeastern") and Southeastern Asset Management, Inc. Australia Branch, ARBN 155383850, a US company ("Southeastern Australia Branch"), have authorised the issue of this material for use solely by wholesale clients (as defined in the Corporations Act 2001 (Cth)) of Southeastern or of any of its related bodies corporate. By accepting this material, a wholesale client agrees not to reproduce or distribute any part of the material, nor make it available to any retail client, without Southeastern's prior written consent.

Southeastern and Southeastern Australia Branch are exempt from the requirement to hold an Australian financial services licence (AFSL) under the Corporations Act 2001 (Cth) in respect of financial services, in reliance on ASIC Class Order 03/1100, a copy of which may be obtained at the web site of the Australian Securities and Investments Commission, http://www.asic.gov.au.

The class order exempts bodies regulated by the US Securities and Exchange Commission (SEC) from the requirement to hold an AFSL where they provide financial services to wholesale clients in Australia on certain conditions. Financial services provided by Southeastern are regulated by the SEC, which are different from the laws applying in Australia.

Important information for Belgian investors:

This document and the information contained herein are private and confidential and are for the use on a confidential basis only by the persons to whom such material is addressed. This document does not constitute and may not be construed as the provision of investment advice, an offer to sell, or an invitation to purchase, securities in any jurisdiction where such offer or invitation is unauthorized. The Longleaf Partners Global UCITS Fund and Longleaf Partners Asia Pacific UCITS Fund have not been and will not be registered with the Belgian Financial Services and Markets Authority (Autoriteit voor financiële diensten en markten/ Autorité des services et marchés financiers) as a foreign collective investment undertaking under Article 127 of the Belgian Law of July 20 2004 on certain forms of collective management of investment portfolios. The offer in Belgium has not been and will not be notified to the Financial Services and Markets Authority, nor has this document been nor will it be approved by the Belgian Financial Services and Markets Authority. The shares issued by the Funds shall, whether directly or indirectly, only be offered, sold, transferred or delivered in Belgium to individuals or legal entities who are Institutional or Professional Investors" in the sense of Article 583 of the Belgian Law of July 20 2004 on certain forms of collective management of investment portfolios (as amended from time to time), acting for their own account and the offer requires a minimum consideration of €250,000 per investor and per offer. Prospective investors are urged to consult their own legal, financial and tax advisers as to the consequences that may arise from an investment in the Fund.

Important information for Brazilian investors:

THE PRODUCTS MENTIONED HEREUNDER HAVE NOT BEEN AND WILL NOT BE REGISTERED WITH ANY SECURITIES EXCHANGE COMMISSION OR OTHER SIMILAR AUTHORITY IN BRAZIL, INCLUDING THE BRAZILIAN SECURITIES AND EXCHANGE COMMISSION (COMISSÃO DE VALORES MOBILIÁRIOS - "CVM"). SUCH PRODUCTS WILL NOT BE DIRECTLY OR INDIRECTLY OFFERED OR SOLD WITHIN BRAZIL THROUGH ANY PUBLIC OFFERING, AS DETERMINED BY BRAZILIAN LAW AND BY THE RULES ISSUED BY CVM, INCLUDING LAW NO. 6,385 (DECEMBER 7TH, 1976) AND CVM RULE NO. 400 (DECEMBER 29TH, 2003), AS AMENDED FROM TIME TO TIME, OR ANY OTHER LAW OR RULES THAT MAY REPLACE THEM IN THE FUTURE.

ACTS INVOLVING A PUBLIC OFFERING IN BRAZIL, AS DEFINED UNDER BRAZILIAN LAWS AND REGULATIONS AND BY THE RULES ISSUED BY THE CVM, INCLUDING LAW NO. 6,385 (DECEMBER 7TH, 1976) AND CVM RULE NO. 400 (DECEMBER 29TH, 2003), AS AMENDED FROM TIME TO TIME, OR ANY OTHER LAW OR RULES THAT MAY

REPLACE THEM IN THE FUTURE, MUST NOT BE PERFORMED WITHOUT SUCH PRIOR REGISTRATION. PERSONS WISHING TO ACQUIRE THE PRODUCTS OFFERED HEREUNDER IN BRAZIL SHOULD CONSULT WITH THEIR OWN COUNSEL AS TO THE APPLICABILITY OF THESE REGISTRATION REQUIREMENTS OR ANY EXEMPTION THEREFROM. [WITHOUT PREJUDICE TO THE ABOVE, THE SALE AND SOLICITATION IS LIMITED TO QUALIFIED INVESTORS AS DEFINED BY CVM RULE NO. 409 (AUGUST 18TH, 2004), AS AMENDED FROM TIME TO TIME OR AS DEFINED BY ANY OTHER RULE THAT MY REPLACE IT IN THE FUTURE. THIS DOCUMENT IS CONFIDENTIAL AND INTENDED SOLELY FOR THE USE OF THE ADDRESSEE AND CANNOT BE DELIVERED OR DISCLOSED IN ANY MANNER WHATSOEVER TO ANY PERSON OR ENTITY OTHER THAN THE ADDRESSEE.

Important information for Danish investors:

Each Fund's prospectus has not been and will not be filed with or approved by the Danish Financial Supervisory Authority or any other regulatory authority in Denmark and the shares have not been and are not intended to be listed on a Danish stock exchange or a Danish authorized market place. Furthermore, the shares have not been and will not be offered to the public in Denmark. Consequently, these materials may not be made available nor may the shares otherwise be marketed or offered for sale directly or indirectly in Denmark.

Important information for Guernsey investors:

Neither the Guernsey Financial Services Commission nor the States of Guernsey Policy Council take any responsibility for the financial soundness of the Longleaf Partners UCITS Funds or for the correctness of any of the statements made or opinions expressed with regard to it. If you are in any doubt about the contents of this document you should consult your accountant, legal or professional adviser or financial adviser.

Southeastern Asset Management has taken all reasonable care to ensure that the facts stated in this document are true and accurate in all material respects, and that there are no other facts the omission of which would make misleading any statement in the document, whether of facts or of opinion. It should be remembered that the price of Fund shares and the income from them can go down as well as up.

Important information for Hong Kong investors:

No person may offer or sell in Hong Kong, by means of any document, any Shares other than (a) to "professional investors" as defined in the Securities and Futures Ordinance (Cap. 571) of Hong Kong and any rules made under that Ordinance; or (b) in other circumstances which do not result in the document being a "prospectus" as defined in the Companies Ordinance (Cap. 32) of Hong Kong or which do not constitute an offer to the public within the meaning of that Ordinance. No person may issue, or have in its possession for the purposes of issue, whether in Hong Kong or elsewhere, any advertisement, invitation or document relating to the Shares, which is directed at, or the contents of which are likely to be accessed or read by, the public in Hong Kong (except if permitted to do so under the securities laws of Hong Kong) other than with respect to Shares which are or are intended to be disposed of only to persons outside Hong Kong or only to "professional investors" as defined in the Securities and Futures Ordinance (Cap. 571) of Hong Kong and any rules made under that Ordinance.

WARNING

The contents of this document have not been reviewed by any regulatory authority in Hong Kong. You are advised to exercise caution in relation to the offer. If you are in any doubt about the contents of this document, you should obtain independent professional advice.

Important information for Indian investors:

Southeastern Asset Management Inc.'s products and services are not being offered to the public and are only for private placement purposes. This marketing material is addressed solely to you and is for your exclusive use. Any offer or invitation by Southeastern is capable of acceptance only by you and is not transferrable. This marketing material has not been registered as a prospectus with the Indian authorities. Accordingly, this may not be distributed or given to any person other than you and should not be reproduced, in whole or in part. This offer is made in reliance to the private placement exemption under Indian laws.

Important information for Italian investors:

No offering of shares of the Longleaf Partners Unit Trust comprised of the Longleaf Partners Global UCITS Fund and Longleaf Partners Asia Pacific UCITS Fund (the "Funds") has been cleared by the relevant Italian supervisory authorities. Thus, no offering of the Funds can be carried out in the Republic of Italy and this marketing document shall not be circulated therein – not even solely to professional investors or under a private placement – unless the requirements of Italian law concerning the offering of securities have been complied with, including (i) the requirements set forth by Article 42 and Article 94 and seq. of Legislative Decree No 58 of February 24 1998 and CONSOB Regulation No 11971 of May 14 1999, and (ii) all other Italian securities tax and exchange controls and any other applicable laws and regulations, all as amended from time to time. We are sending you the attached material as a follow up to the specific request received by you. You are fully aware that the Funds have not been registered for offering in Italy pursuant to the Italian internal rules implementing the UCITS IV directive. Therefore, you are expressly fully aware that the Italian protections granted by the applicable legal framework would not apply and you would be exclusively responsible for the decision to invest in the Funds. Moreover, you represent that you would only invest directly or on behalf of third parties to the extent that this is fully lawful and you comply with any conduct of business rules applicable to you in connection with such investment. You agree to refrain from providing any document relating to the Funds to any party unless this is fully compliant with applicable law.

Important information for Jersey investors:

Financial services advertisement. This document relates to a private placement and does not constitute an offer to the public in Jersey to subscribe for the Shares offered hereby. No regulatory approval has been sought to the offer in Jersey and it must be distinctly understood that the Jersey Financial Services Commission does not accept any responsibility for the financial soundness of or any representations made in connection with the Fund. The offer of Shares is personal to the person to whom this document is being delivered by or on behalf of the Fund, and a subscription for the Shares will only be accepted from such person. This document may not be reproduced or used for any other purpose.

Important information for Monaco investors:

The Longleaf Partners UCITS Funds described in this document have not been registered for sale in Monaco under applicable law. Neither the Longleaf Partners UCITS Funds nor its agents are licensed or authorized to engage in marketing activities in Monaco. Any marketing or sale of Longleaf Partners UCITS Funds will be undertaken or made in strict compliance with applicable law in Monaco. By receiving this document, each recipient resident in Monaco acknowledges and agrees that it has contacted the Longleaf Partners UCITS Funds at its own initiative and not as a result of any promotion or publicity by the Longleaf Partners UCITS Funds or any of its agents or representatives. Monaco residents acknowledge that (1) the receipt of this document does not constitute a solicitation from the Longleaf Partners UCITS Funds for its products and/or services, and (2) they are not receiving from the Longleaf Partners UCITS Funds any direct or indirect promotion or marketing of financial products and/or services. This document is strictly private and confidential and may not be (1) reproduced or used for any purpose other than evaluation of a potential investment in the Longleaf Partners UCITS Funds by the intended recipient, or (2) provided to any person or entity other than the intended recipient.

Important information for New Zealand investors:

No shares are offered to the public. Accordingly, the shares may not, directly or indirectly, be offered, sold or delivered in New Zealand, nor may any offering document or advertisement in relation to any offer of the shares be distributed in New Zealand, other than: (A) to persons whose principal business is the investment of money or who, in the course of and for the purposes of their business, habitually invest money or who in all circumstances can be properly regarded as having been selected otherwise than as members of the public; or (B) in other circumstances where there is no contravention of the Securities Act 1978 of New Zealand.

Important Information for Oman investors:

The Longleaf Partners APAC UCITS Fund has not been registered or approved by the Central Bank of Oman, the Oman Ministry of Commerce and Industry, the Oman Capital Market Authority or any other authority in the Sultanate of Oman. Southeastern Asset Management, Inc. has not been authorized or licensed by the Central Bank of Oman, the Oman Ministry of Commerce and Industry, the Oman Capital Market Authority or any other authority in the Sultanate of Oman, for discretionary investment management within the Sultanate of Oman. The shares in the Longleaf Partners APAC UCITS Fund have not and will not be listed on any stock exchange in the Sultanate of Oman. No marketing of any financial products or services has been or will be made from within the Sultanate of Oman and no subscription to any securities, products or financial services may or will be consummated within the Sultanate of Oman. Southeastern Asset Management, Inc. is not a licensed broker, dealer, financial advisor or investment advisor licensed under the laws applicable in the Sultanate of Oman, and, as such, does not advise individuals resident in the Sultanate of Oman as to the appropriateness of investing in or purchasing or selling securities or other financial products. Nothing contained in this document is intended to constitute investment, legal, tax, accounting or other professional advice in, or in respect of, the Sultanate of Oman. This document is confidential and for your information only and nothing is intended to endorse or recommend a particular course of action. You should consult with an appropriate professional for specific advice rendered on the basis of your situation.

Important Information for Qatar investors:

This document is not intended to constitute an offer, sale or delivery of the Longleaf Partners UCITS Funds or other securities under the laws of the State of Qatar. The offer of the Longleaf Partners UCITS Funds has not been and will not be licensed pursuant to Law No. 8 of 2012 ("QFMA Law") establishing the Qatar Financial Markets Authority ("QFMA") and the regulatory regime thereunder (including in particular the QFMA Regulations issued vide QFMA Board Resolution No.1 of 2008, QFMA Offering and Listing Rulebook of Securities of November 2010 ("QFMA Securities Regulations") and the Qatar Exchange Rulebook of August 2010) or the rules and regulations of the Qatar Financial Centre ("QFC") or any laws of the State of Qatar. The document does not constitute a public offer of securities in the State of Qatar under the QFMA Securities Regulations or otherwise under any laws of the State of Qatar. The Longleaf Partners UCTIS Funds are only being offered to a limited number of investors, less than a hundred in number, who are willing and able to conduct an independent investigation of the risks involved in an investment in such Funds. No transaction will be concluded in the jurisdiction of the State of Qatar (including the QFC).

Important information for South African investors:

Nothing in this document is intended to be investment advice or a recommendation, guidance or proposal of a financial nature in respect of any investment issued by Southeastern Asset Management or any transaction in relation thereto. Southeastern Asset Management is not a financial services provider in South Africa and nothing in this document should be construed as constituting the canvassing for, or marketing or advertising of financial services by Southeastern Asset Management in South Africa.

Important information for Spanish investors:

The sale of the shares of Longleaf Partners Global UCITS Fund and Longleaf Partners Asia Pacific UCITS Fund (the "Funds") which this document refers to have not been registered with the Spanish National Securities Market Commission ("Comision Nacional del Mercado de Valores") pursuant to Spanish laws and regulations and do not form part of any public offer of such securities in Spain. Accordingly, no shares in the Funds may be, and/or are intended to be publicly offered, marketed or promoted, nor any public offer in respect thereof made, in Spain, nor may these documents or any other offering materials relating to the offer of shares in the Fund be distributed, in the Kingdom of Spain, by the Distributor or any other person on their behalf, except in circumstances which do not constitute a public offering and marketing in Spain within the meaning of Spanish laws or without complying with all legal and regulatory requirements in relation thereto. This document and any other material relating to Fund shares are strictly confidential and may not be distributed to any person or any entity other than its recipients.

Important information for Swedish investors:

The following materials are intended only for qualified investors. This material shall not be reproduced or publicly distributed. The Longleaf Partners Unit Trust is not authorised under the Swedish Investment Funds Act. The shares of the Fund are being offered to a limited number of qualified investors and therefore this document has not been, and will not be, registered with the Swedish Financial Supervisory Authority under the Swedish Financial

Instruments Trading Act. Accordingly, this document may not be made available, nor may the shares otherwise be marketed and offered for sale in Sweden, other than in circumstances which are deemed not to be an offer to the public in Sweden under the Financial Instruments Trading Act.

Important information for Swiss investors:

The jurisdiction of origin for the Longleaf Partners UCITS Funds is Ireland. The representative for Switzerland is ARM Swiss Representatives SA., Route de Cite-Ouest 2, 1196 Gland. The paying agent for Switzerland is NPB Neue Private Bank Ltd., Limmatquai 1, 8022 Zurich. The Prospectus, the KIID, the Trust Deed, as well as the annual and semi-annual reports may be obtained free of charge from the representative in Switzerland. The current document is intended for informational purposes only and shall not be used as an offer to buy and/or sell shares. The performance shown does not take account of any commissions and costs charged when subscribing to and redeeming shares. Past performance may not be a reliable guide to future performance.

Important information for UAE investors:

This document is being issued to a limited number of selected institutional/sophisticated investors: (a) upon their request and confirmation that they understand that neither Southeastern Asset Management, Inc. nor the Longleaf Partners Asia Pacific UCITS Fund have been approved or licensed by or registered with the United Arab Emirates Central Bank ("UAE Central Bank"), the Securities and Commodities Authority ("SCA"), the Dubai Financial Services Authority ("DFSA") or any other relevant licensing authorities or governmental agencies in the United Arab Emirates (including the DIFC), nor has the placement agent, if any, received authorization or licensing from the UAE Central Bank, SCA, the DFSA or any other relevant licensing authorities or governmental agencies in the United Arab Emirates (including the DIFC); (b) on the condition that it will not be provided to any person other than the original recipient, is not for general circulation in the United Arab Emirates (including the DIFC) and may not be reproduced or used for any other purpose; and (c) on the condition that no sale of securities or other investment products in relation to or in connection with either Southeastern Asset Management, Inc. or the Longleaf Partners Asia Pacific UCITS Fund is intended to be consummated within the United Arab Emirates (including in the DIFC). Neither the UAE Central Bank, SCA nor the DFSA have approved this document or any associated documents, and have no responsibility for them. The shares in the Longleaf Partners Asia Pacific UCITS Fund are not offered or intended to be sold directly or indirectly to retail investors or the public in the United Arab Emirates (including the DIFC). No agreement relating to the sale of the shares is intended to be consummated in the United Arab Emirates (including the DIFC). The shares to which this document may relate may be illiquid and/or subject to restrictions on their resale. Prospective investors should conduct their own due diligence on the shares. If you do not understand the contents of this document you should consult an authorized financial advisor.

Important information for UK investors:

The KIID and Full Prospectus (including any supplements) for this Fund are available from Southeastern Asset Management International (UK.) Limited which is authorized and regulated by the Financial Conduct Authority in the United Kingdom.

In the United Kingdom, this document is being distributed only to and is directed at (a) persons who have professional experience in matters relating to investments falling within article 19(5) of the Financial Services and Markets Act 2000 (Financial Promotion) Order 2001 (as amended) (the "Order") or (b) high net worth entities and other persons to whom it may be otherwise lawfully be communicated, falling within Article 49(2) of the Order (all such persons being referred to as "relevant persons"). This document must not be acted on or relied on by persons who are not relevant persons. Any investment activity to which this document relates is available only to relevant persons and will be engaged in only with relevant persons. Any person who is not a relevant person should not act or rely on this document or any of its contents.